Urban housing

Pollard Thomas Edwards



Dedicated co-producers

Introducing urban housing



Our portfolio of urban housing spans five decades and we have an enviable track-record working with communities, local authorities and commercial clients to create buildings and places — new builds, retrofits, and hybrids of both approaches – with real social value.

Our approach is founded on placing people first, understanding their needs and designing to suit, emphasising not only the way the buildings and places look, but also on how they are made, how they are used and how they age too.

Our commitment to great design is fortified by specialist teams in sustainability, social value and POE while our partner-led Knowledge Hub provides technical advice and keeps the practice abreast of industry and regulatory developments.

Dedicated co-producers



As we seek to foster, diverse, multi-generational, sustainable communities in our towns and cities, urban housing projects are necessarily growing more complex. From implementing co-design, social value and POE to using design codes and deep green expertise, the projects we undertake today call upon the wide range of professional skills we maintain inhouse.

Our work is always collaborative. We are dedicated coproducers: regardless of type or tenure, with urban housing we always seek to combine a community's tacit knowledge with our own professional depth and long-term stewardship plans, to design and deliver lasting buildings and places imbued with social value — which inspire loyalty and pride among residents.

Innovation is central to our offer. Our Happy Homes toolkit for example, an easy-to-use app developed in partnership with the University of Reading, will allow clients to identify social value in their proposed buildings at the design stage.

Case studies

From striking, iconic place-defining towers and mixed-use exemplars pairing homes with a nursery and university campus, to a whole new neighbourhood in one of England's fastest growing cities, these case studies showcase the range of our urban housing portfolio.



website



video



publicity



City Park West Chelmsford

An excellent town centre scheme with a sensitive relationship to existing urban fabric.

City Park West is a new residential quarter in Chelmsford comprising more than 600 homes alongside cafés, restaurants, landscaped public realm, sculpture, workplaces, and community facilities. The new townscape, built over two phases, connects parkland to the south with the civic quarter and the historic market town centre to the east. Located by the railway station on the former Anglia Ruskin University campus, it features five new brick buildings, including a 14-storey tower, four new public squares, and three refurbished buildings, one of which is listed.









Juniper House


Waltham Forest

We'll have a social learning space, a green space to support wellbeing and a winter garden for students and staff to sit quietly, study, or socialise in.

Juniper House is located on a brownfield site opposite Walthamstow Central, one of the capital's busiest local stations and features 91 new mixed-tenure homes alongside a nursery with space for more than 50 local children. This 16-storey, mixed-use exemplar also contains two floors of classrooms, social space, and a winter garden, for the University of Portsmouth's London campus, as well as a new 'pocket park' that connects the whole development with adjacent residential streets.







Motion

Walthamstow

A visually striking and sophisticated geometry makes this building very individual.

Three stylish towers and a new landscaped square complement the re-opening of Lea Bridge station and signal a new identity for this major regeneration area. Replacing dilapidated warehouses, the development ranges from 4 to 18 storeys and delivers 300 homes and around 1,500 sqm of commercial and leisure space.









Pollard Thomas Edwards

Welbourne

Tottenham Hale, Haringey

The new medical facility, delivered by Haringey Council and NHS North Central London Integrated Care Board (ICB) will significantly improve health facilities and opportunities.

Occupying a prominent corner site opposite the station, Welbourne is a key component in the transformational masterplan for Tottenham Hale. Welbourne will provide 131 council rent homes, a health centre serving 25,000 local people and retail space.







New Garden Quarter

Newham

You've got space, you've got greenery, you've got light... I think it's an amazing place to live.

The fourth phase of PTE's Chobham Farm masterplan includes 471 mixed-tenure apartments arranged around a major new London square. More than 40% of the homes are large family flats of 3 bedrooms or more. The contemporary mansion blocks, integrated with generous public open space and family oriented amenities, create a great setting for family life that is popular with new residents; a rival to the traditional London preference for a house and garden.









Wharf Road

Islington

These beautifully designed high quality homes will transform the lives of many local families in desperate need.

The development provides 98 new homes, 80% of which are affordable, in a mixture of apartments, maisonettes and family houses arranged around two communal 'wharf' gardens between the buildings.









Case studies

The Scene Walthamstow



Stone Studios Hackney Wick



Haringey

2 Ashley Road

Laindon Place Basildon



Barnsbury Estate Islington



South Kilburn NWCC Brent



Eastman Village Harrow



Lea Bridge Gas Works Walthamstow



Case studies

Silvertown Quays

Newham



Coronation Square Walthamstow



Lot M3 North West Cambridge



One Woolwich Greenwich




Montgomery Wharf Brentford




Crystal Wharf Islington



Ceres, CBI Cambridge



Angel Waterside Islington



Pollard Thomas Edwards

Research and publications


We also bring a wealth of expertise in research complementing our practical experience delivering complex housing projects. Publications include the first ever contemporary survey of deck access housing in the UK, published by Routledge; a pocketbook – 'What is the future of high-rise housing?' – centred on the future viability of building tall in London and a guide to shading design for the Good Homes Alliance.

Click on the publications opposite to read more.










Happy Homes Project

The social value of architecture is in fostering $\bigcirc \bigcirc$ emotions, whether through connections with $\bigcirc \bigcirc$ or offering opportunities for an \bigcirc \bigcirc lifestyle and in providing the \bigcirc to pursue autonomy.

University o

ollard Thomas dwards



Get in touch



Justin Laskin

Partner
justin.laskin@ptea.co.uk
7
020 7336 7777



Carl Vann

Partner
carl.vann@ptea.co.uk
020 7336 7777



Copyright in this document and all contents belongs to Pollard Thomas Edwards LLP (excluding only material reproduced from other sources where shown). The document is confidential and may not be disclosed to any third party without the permission of Pollard Thomas Edwards LLP.

Save trees, save paper. Please consider the environment before printing.

Diespeker Wharf 38 Graham Street London NI 8JX 020 7336 7777 mail@ptea.co.uk pollardthomasedwards.co.uk

